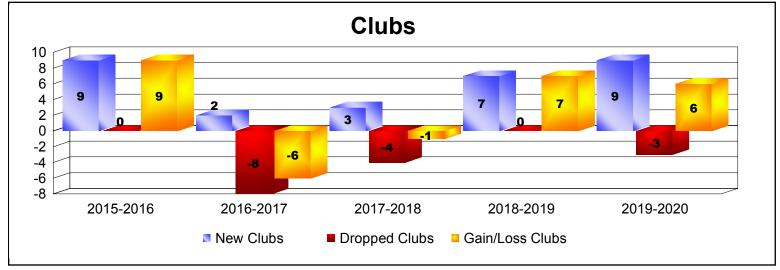
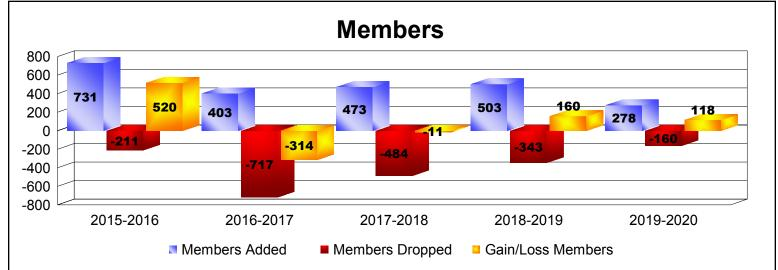
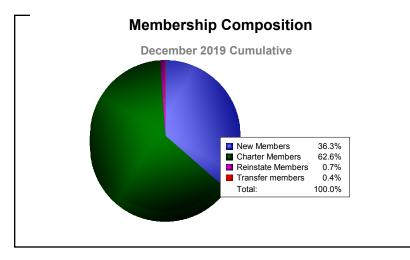
District 322 B2

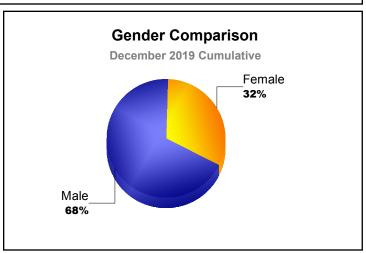
As of December 2019 Cumulative

Year	New Clubs	Dropped Clubs	Gain/ Loss Clubs	New Members	Charter Members	Reinstate Members	Transfer Members	Total Member Added	Total Members Dropped	Gain/ Loss Members
2015-2016	9	0	9	482	230	16	3	731	-211	520
2016-2017	2	-8	-6	303	52	13	35	403	-717	-314
2017-2018	3	-4	-1	396	62	11	4	473	-484	-11
2018-2019	7	0	7	318	164	7	14	503	-343	160
2019-2020	9	-3	6	101	174	2	1	278	-160	118
Average	6	-3	3	320	136	10	11	478	-383	95









MBR0065 Page 1 of 1 1/6/2020 4:33:11AM